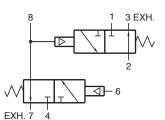


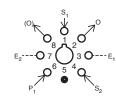
MODULAR MULTIPLE 3-WAY VALVES

R-353

Dual 3-Way Valve

Dual 3-Way







Features:

- Micro gap construction snap action and no blow by
- Complete function in one module
- · Auxiliary outputs save fittings and time

Performance:

Flow: 9 scfm @ 100 psig; 255 l/min @

6.9 bars

Pilot Pressure Minimum: 40 psig; 2.8 bars

Temperature: 32 to 180°F

Working Pressure: 0 to 150 psig; 0 to

10.3 bars

Description:

R-353 is a dual element combination consisting of 2 Normally-Closed, spring return, 3-way valves interconnected to form a 3-input "AND" subcircuit. Ports 3 and 7 are exhausted to atmosphere, and should not be restricted. Ports 1, 4, and 6 are inputs. Output will occur at Port 2 only when all three of these ports are actuated. Port 8 is an auxiliary output and should be plugged if not used.

R-355

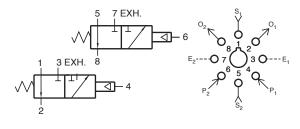
Dual Normally-Open 3-Way Valve

Dual 3-Way Normally-Open



Features:

- Micro gap construction snap action and no blow by
- Two independent units in one module
- Saves space



Performance:

Flow: 9 scfm @ 100 psig; 255 l/min @

6.9 bars

Pilot Pressure Minimum: 40 psig; 2.8 bars

Temperature: 32 to 180°F

Working Pressure: 0 to 150 psig; 0 to

10.3 bars

Description:

R-355 is a dual element combination of 2 independent, spring-return, 3-way valves in a single manifold, set-up for Normally-Open usage only. Ports 3 and 7 are exhausts to atmosphere and can not be restricted.